HKEX: 1208







T

May 2025

MMG sustainability briefing

We mine for **progress**

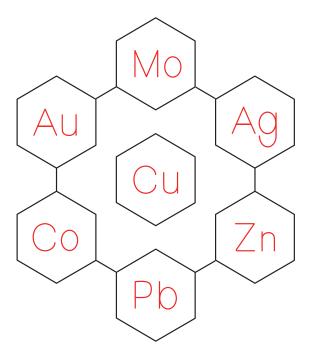
Disclaimer

The information contained in this presentation is intended solely for your personal reference and may not be reproduced, redistributed or passed on, directly or indirectly, to any other person (whether within or outside your organisation/firm) or published, in whole or in part, for any purpose. No representation or warranty express or implied is made as to, and no reliance should be placed on, the fairness, accuracy, completeness or correctness of the information or opinions contained in this presentation. It is not the intention to provide, and you may not rely on this presentation as providing, a complete or comprehensive analysis of the Company's financial or trading position or prospects. The information contained in this presentation should be considered in the context of the circumstances prevailing at the time and has not been, and will not be, updated to reflect material developments which may occur after the date of the presentation. None of the Company nor any of its respective affiliates, advisors or representatives shall have any liability whatsoever (in negligence or otherwise) for any loss or damage howsoever arising from any use of this presentation or its contents or otherwise arising in connection with this presentation.

This presentation includes forward-looking statements. Forward-looking statements include, but are not limited to, the company's growth potential, costs projections, expected infrastructure development, capital cost expenditures, market outlook and other statements that are not historical facts. When used in this presentation, the words such as "could," "plan," "estimate," "expect," "intend," "may," "potential," "should," and similar expressions are forward-looking statements. Although MMG believes that the expectations reflected in these forward-looking statements are reasonable, such statements involve risks and uncertainties and no assurance can be given that actual results will be consistent with these forward-looking statements.

This presentation may contain certain information derived from official government publications, industry sources and third parties. While we believe inclusion of such information is reasonable, such information has not been independently verified by us or our advisers, and no representation is given as to its accuracy or completeness.

This presentation should be read in conjunction with MMG Limited's interim results announcement for the year ended 31 December 2024 issued to the Hong Kong Stock Exchange on 4 March 2025.







- 1. Our business strategy and vision
- 2. Building partnerships with our communities
- 3. MMG Nature Strategy
- 4. Our People
- 5. Mining for a Sustainable future
- 6. Competitive edge
- 7. Q&A



Ivo Zhao CEO



Troy Hey Executive General Manager, Corporate Relations



Fiona Sartain Head of Sustainability



Funda Guvenbas Head of Organisational Development and Talent



Helga Nolasco Principal Environment



Sandra Guan Interim Executive General Manager – Commercial and Development



Our business strategy and vision



Our business

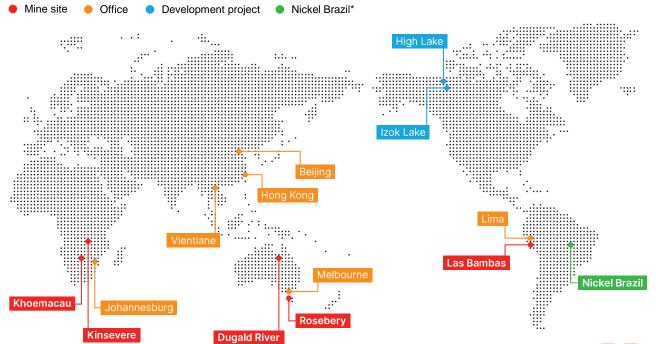


Corporate Offices in **Melbourne**, **Australia**, **Beijing** and **Hong Kong**, **China**.

Mid-tier producer of **copper** and **zinc**, products essential to a low carbon economy.

Our **commitment to international standards** and maintaining strong relationships with stakeholders are critical to enabling our growth ambitions.

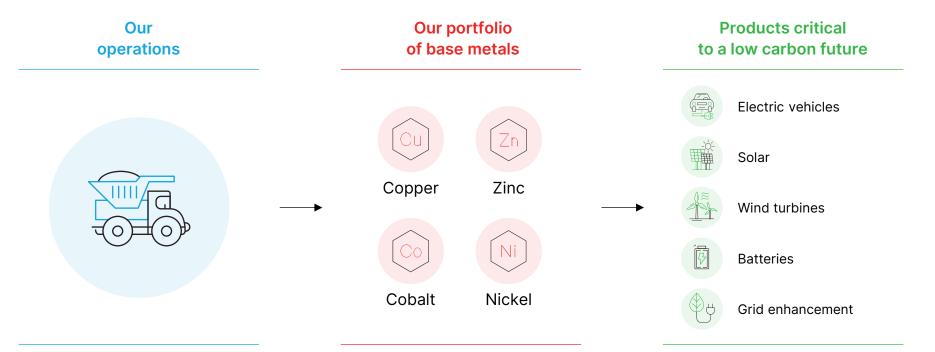
Support from major shareholder China Minmetals Corporation (CMC) is critical to our success and positioning as China's premier international growth platform.





Products for a changing world

The metals we mine are uniquely positioned with a portfolio of base metals assets that are critical to a low carbon future.





Our strategy and vision

We mine for We m wealt		We mine to wealth for o host comm	ur mission e mine to create ealth for our people, ost communities ed shareholders		Our vision To create a leading international mining company for a low carbon future		Our ambition Grow and diversify our resource, production and value, by leveraging Chinese and international expertise	
Our strategy Ch				ering Business Mine		ness Minei	r	'Federation of MMG'
Our values		e think ety first	We respect each other		work work	We do		We want to be better



Growth & diversification: executing our strategy

	Our purpose	Our mis	sion		Our vision		Our ambition
Strategy	We mine for progress	We mine to create wealth for our people, host communities and shareholders		to create a leading international mining company for a low carbon future		Grow and diversify our resource, production and value, by leveraging Chinese and international expertise	
	Maximise Asset Valu & Competitiveness						Step Out new regions and diversify into
Strategic Pathways						oth	er future-facing commodities
Stra	Las Bambas Return to a 350 – 400 ktpa through Chalcobamba ramp-up		ere Expansion Pro nd to 80 ktpa copp	•	Khoemac <u>a</u> u Produc Ramp-Up and Expa Expand to 130 ktpa c	nsion	Nickel Brazil Acquisition
	-Cu Zn (Mo	Au	Ag	Pb	- <u>Co</u> -	Ni
8		-		-	-		

Our memberships

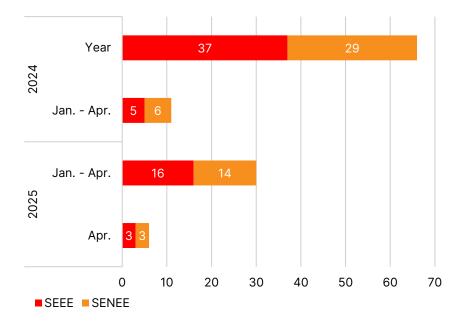
Member of leading industry organisations:





Significant Events - YTD 2025

Significant Events 2024 / 2025



Location	SEEE MTD	SEEE YTD		SEEE 12MMA*	2025 Target
	N°	N°	FR**	FR**	FR**
Kinsevere	0	3	0.85	0.97	1.25
Las Bambas	2	9	1.01	0.64	0.67
Rosebery	0	2	4.21	2.80	2.67
Dugald River	0	0	0.00	0.53	2.33
Khoemacau*	1	2	0.81	0.74	1.67
TOTAL	3	16	0.99	0.75	1.00

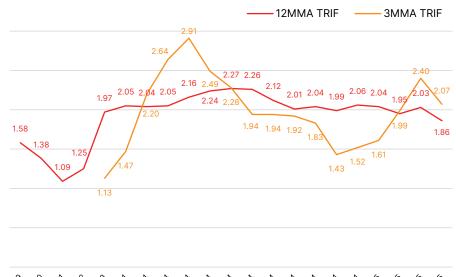
*12MMA – 12 Month Moving Average **FR – Frequency



TRIF- YTD 2025

Location	2024 YEAR		2025 YTD ACTUAL		
	No. TRI	TRIF	No. TRI	TRIF	HPI
Kinsevere	10	0.74	0	0.00	1
Rosebery	12	8.51	4	8.42	1
Las Bambas	43	1.72	13	1.46	3
Dugald River	18	9.72	6	9.22	0
Khoemac <u>a</u> u	14	2.89	10	4.07	1
Head Office	0	0.00	0	0.00	0
MMG	97	2.06	33	2.04	6

MMG Group: TRIF



2019 2020 2022 2022 3022 682 2 mar 12 por 1 mar 12 mar 2 mar 2 mar 2 mar 2 mar 2 mar 2 por 2 mar 2 por





Partnering with our communities

Our contribution

Our operations span four mineral-rich regions, making a direct contribution to the economic and social development of our host countries.

Corporate office

(includes Melbourne, Beijing, Hong Kong and Vientiane offices)

Workforce	207
Female	49.27%

Australia (includes Dugald River and	Rosebery)
Production	
Tonnes of zinc in zinc concentrate	219,900.26
Tonnes of lead in lead concentrate	41,656.46
Tonnes of copper in precious metals concentrate	1,288.91
Workforce	1,542
Female	14.9%
National*	90.34%
Economic contribution (US\$'	000)
Total tax incl. royalties	\$102,395
Total wages and benefits**	\$169,358
Total capital investment	\$79,500
Total national supply procurement	\$442,230
Social development spend	\$489



Botswana (includes Khoemac<u>a</u>u site and Gaborone and Johannesburg offices)

Production

Tonnes of copper in precious metals concentrate 30,961.52

Workforce	1,993
Female	18.7%
National	82.08%

Economic contribution (US\$'000) Total tax incl. royalties \$31,072 Total wages and benefits** \$26,007 Total capital investment \$112,100 Total national \$197,650 Social development \$121



Democratic Republic of the Congo (includes Kinsevere site and Lubumbashi and Johannesburg offices)

Production	
Tonnes of copper cathode	44,597.10
	44,397.10

3	Workforce	5,227
ó	Female	15.0%
ó	National	91.32%

Economic contribution (US\$'000)

Total tax incl. royalties	\$97,461
Total wages and benefits	\$52,384
Total capital investment	\$262,200
Total national	
supply procurement	\$357,840
Social development spend	\$6,946

Peru includes Las Bambas site and Lima off	ice

Production

Tonnes of copper in	
precious metals concentrate	322,912.84
Tonnes of molybdenum	
in concentrate	6,775.79

Workforce	10,635
Female	13.4%
National	98.11%

Economic contribution (US\$'000)

\$325,872	
\$176,926	
\$474,100	
\$1,575,770	
\$40,308	

* Dugald River and Rosebery, excludes Australian operations.

** Total wages and benefits for Australia include expenses where the role may report but take place outside of the country. This does not include contractor numbers. National % = the percentage of the workforce with the same nationality of the country where the operations are located. This does not include contractor numbers. Female % = the percentage of women in the MMG workforce. This does not include contractor numbers. Note: for more information about our income tax and royalty payments, employment taxes and benefits and procurement spend, see the <u>Tax and community contribution</u> section of this report.



Las Bambas: thriving through community partnership

Educational support

Historic agreement: Las Bambas to invest S/184 million in Cotabambas education.

Concentrate transportation

MMG's commitment to local value chain integration: Fuerabamba's Apu Llallahua secures major concentrate transport contract.



Kutuctay Bridge S/44 million investment transformed regional connectivity.

Chalcobamba development

Partnerships with Huancuire companies (for earth moving, food & tech support) extended to 2025.



Las Bambas: recent investor trip



MMG's new vision for social performance



Education



Infrastructure



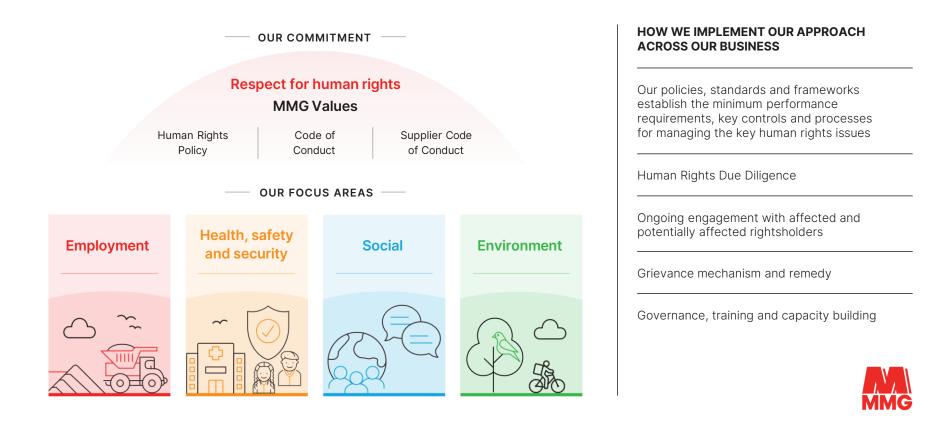


Our human rights due diligence process





Our commitment to respecting human rights



Artisanal and illegal mining: a complex problem

Context and Impacts	Risks and Consequences	Our Response	Commitment to Shared Value
 Global challenge, directly affecting MMG and the wider mining industry At Las Bambas (Peru): Rapid increase in informal and illegal mining Driven by poverty, ancestral claims, and occurring on legally granted MMG concessions (e.g., Sulfobamba) 	 Environmental Land degradation, water contamination Safety No controls, risk of fatalities Strategic/Commercial Limits access to resources Impacts national tax and royalty revenues Threatens global copper supply 	 >100 complaints lodged about illegal activity Active engagement with Peruvian Government and national forums Participation in Reinfo registry to support formalisation of small-scale miners 	 \$800M+ spent locally since 2016 Supporting Indigenous- owned businesses and local suppliers Early engagement at Sulfobamba to ensure sustainable development





LAS BAMBAS

Nature and bio-diversity

Nature Strategy

We are dedicated to halting and reversing biodiversity loss and restoring and regenerating natural ecosystems.

Our Nature Strategy aims to enhance the health, abundance, diversity and resilience of natural ecosystems through tailored restoration efforts, collaboration and innovative practices.

Implement actions tailored to jurisdictional requirements and the unique challenges of our operating environments

Integrate innovative practices, respect Indigenous knowledge, and foster partnerships to support the wellbeing of people, communities and the planet Enhance the health, abundance, diversity and resilience of natural ecosystems

> Tailor rehabilitation, restoration and additional conservation efforts to the specific ecological needs of our operations

Collaborate with peers and across our value chain to address nature-related risks and opportunities

Through our

Nature Strategy

we aim to ...



Mining for a sustainable future

Building a sustainable future

Kinsevere Kinsevere Expansion Project



Dugald River

Solar power onsite and investigating wind feasibility

Rosebery

Securing a sustainable tailings solution



Las Bambas Growing Chalcobamba



Nickel Brazil

Represents a significant milestone in our diversification journey





Khoemac<u>a</u>u

Acquisition increasing our copper portfolio



Decarbonising our operations

MMG's vision + our contribution = metals needed for decarbonisation, our commitments.

What we have achieved so far...

Future focus...



Dugald river **solar** farm operation led to a 30% reduction in their scope 2



Khoemac<u>a</u>u's **solar** project



DRM and ROS looking to increase **diesel-electric** fleet



Rosebery's **diesel-electric** loaders which reduced 40% fuel consumption in loaders



Kinsevere **solar** project



DRM wind project



Las Bambas green PPA



Review our **climate strategy** in line with our recent acquisitions, and the current global landscape





Our people

Diversity and inclusion



Female support circles and emerging leadership programs



Mental and physical health support in fly-in, fly-out roles



Young employee network, which includes mentoring and support



Language and cultural integration programs, to raise awareness of cultural differences between our people



Management training and support to ensure our people feel included and supported through team behaviours and cultures





Our competitive edge

Nickel Brazil acquisition: a strategic addition to the MMG portfolio

Nickel Brazil snapshot

Contained Ni in resources² ~5.2 Mt, third-largest nickel endowment globally

Significant resource endowment, optimization potential

2024 C1 cost¹ ~US\$4.81/Ib Attractive, profitable cost structure

Greenfield project expansion potential **150ktpa Ni** To enhance Class 1 "Battery Ni" production with Jacaré & MSB

Tier 1 mining jurisdiction **Entry into Brazil**

Abundant Brazilian minerals

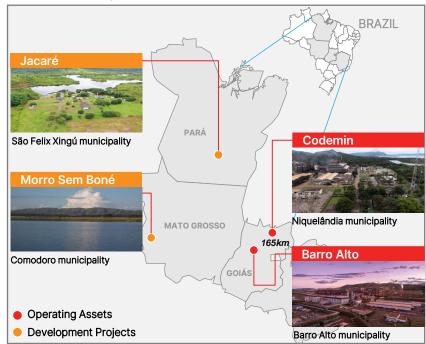
100% renewable electricity **Leading ESG**

Rare low-carbon Western ferronickel source

Source: Company filings

1. 2024 results. 2. Based on 2023 reserves and resources statement

Brazil Nickel map





Looking ahead



Creating a safe and inclusive organisation for our people, contractors and communities



Securing a strong future for our assets underpinned by our commitment to sustainability





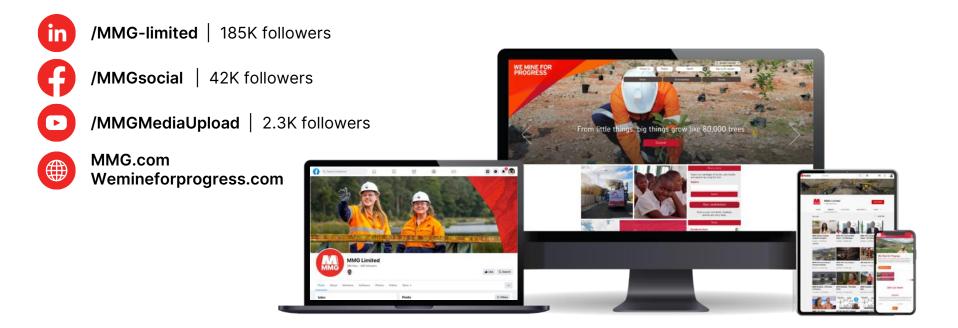


Partnering with our communities to drive mutually beneficial outcomes





Communications and further resources







Thank you